Shipwrecks, ascidians and *Modiolarca subpicta* (Bivalvia, Mytilidae, Musculinae)

Adriaan Gittenberger

GiMaRIS, J.H. Oortweg 21, NL-2333 CH Leiden, The Netherlands; Gittenberger@GiMaRIS.com [corresponding author]
Naturalis Biodiversity Center, P.O. Box 9517, NL-2300 RA Leiden, The Netherlands.
Institute of Biology Leiden (IBL), Leiden University, P.O. Box 9516, NL-2300 RA Leiden, The Netherlands.

NIELS SCHRIEKEN

BiOrganized, Grenadiersweg 8, NL-3902 JC Veenendaal, The Netherlands; nielsschrieken@biorganized.com.

JOOP W.P. COOLEN

IMARES Wageningen UR, Aquatic Ecology and Water Quality Management group, Dive for a clean North Sea Foundation, P.O. Box 167, NL-1790 AD Den Burg (Texel), The Netherlands; Joop.Coolen@wur.nl

EDMUND GITTENBERGER

Naturalis Biodiversity Center, P.O. Box 9517, NL-2300 RA Leiden, The Netherlands; edi.gittenberger@naturalis.nl

A large population of *Modiolarca subpicta* is reported upon from a shipwreck in the Dutch part of the Brown Ridge in the central North Sea, where it occurs within individuals of the solitary sea-squirt *Ascidiella aspersa*.

Key words: Bivalvia, Mytilidae, *Modiolarca*, Tunicata, *Ascidiella*, commensal, North Sea, The Netherlands.

Introduction

It is well-known that live specimens of the mytilid bivalve *Modiolarca subpicta* (Cantraine, 1835) are usually found associated with a tunicate, in particular the sea-squirt

Ascidiella aspersa (O.F. Müller, 1776) (Roberts & Breen, 1985; Bodger & Allen, 2008; Morton & Dinesen, 2011; Daan et al., 2013: 57). The mussels are protected by the tunicate's tunic, which may cover them almost completely so that they are easily overlooked, for example, in tunicates washed ashore. Bodger & Allen (2008) and Morton & Dinesen (2011) have, most recently, published details on the intimate relationship that exists between these two organisms. For data on the life histories of *M. subpicta* and *A. aspersa* we refer the reader to these publications.

Because the tunicate prefers hard substrata to settle upon, *Modiolarca subpicta* is largely restricted to that type of habitat. As a consequence, large stretches of the North Sea bottom, which consists mostly of sand, are uninhabitable for these species. The soft or sandy sea bottom is, however, dotted with




Fig. 1. The Anna Graebe, shipwrecked 12 January 1978, situated at 52° 39.6′N 03°31.7′E, at a depth of 28 metres. Photo Cor Kuyvenhoven.

isolated shipwrecks, which provide hard substrate for a variety of organisms. Such sessile species should only be able to reach these isolated habitats during their planktonic lifestage. In 2011, 2012 and 2013, several expeditions were organized focusing on monitoring the marine fauna on about 15 shipwrecks in the central North Sea (Lengkeek et al., 2013). The ascidian *Ascidiella aspersa* was found in large numbers on one of these shipwrecks. Here we report on the *M. subpicta* specimens found inside the tests of the wreck' sea-squirts.

Systematics

We rely largely on Morton & Dinesen (2011) for details of the nomenclature of *Modiolarca subpicta*, adding only some data regarding Cantraine's original publications. In a separate pamphlet, Cantraine (1835a) published a Latin diagnosis for *Modiolus subpictus*, with additional data in French on distribution and shell morphology. According to a footnote, this pamphlet was a reprint from an article in the *Bulletin de*

l'Académie Royale des Sciences et Belles-Lettres de Bruxelles. The journal version (Cantraine, 1835b) is, however, only partly identical since the morphological data in French are omitted therein. The latter version was published as the report of a meeting which was held on 5 December 1835, whereas the separate publication closes with *'Ath* [a city in Belgium], *le 10 novembre 1835'*. The so-called reprint could, therefore, be a preprint of the journal article.

The following synonymy shows that *Modiolarca subpicta* has been dealt with in the literature under several names. Some well-known publications in Dutch, containing figures of the shell, are cited for convenience.

Modiola discrepans – Lamarck, 1819: 114. Not Mytilus discrepans Montagu, 1803 [= Musculus discors (L., 1767)]. Modiolus subpictus Cantraine, 1835a: 27 "golfe de Venice"; 1835b: 397 "golfe de Venice". Syntype: Fig. 6. Mytilus marmoratus Forbes, 1838. Not Mytilus marmoratus Schroeter, 1803.

Modiola tumida Hanley, 1843.

Crenella discrepans – Herklots, 1859: 163, 1 fig. *Musculus marmoratus* (Forbes, 1838) – Entrop, 1959: 81, fig. 30. Tebble, 1966: 39, fig. 20A; 46, pl. 1 fig. j.

Musculus subpictus – World Register of Marine Species [WoRMS], http://www.marinespecies.org/aphia.php?p=taxdetails&id=506128 (or 140460), last accessed 18.xi.2013.

Musculus (Modiolarca) subpictus – Huber, 2010: 111, 1 fig. Modiolarca tumida – Roberts & Breen, 1985; Bodger & Allen, 2008.

Modiolarca subpicta – Bruyne, 2004: 145, 1 fig. Bruyne & Boer, 2008: 197, 3 figs. Morton & Dinesen, 2011. Daan et al., 2013: 57, 5 figs, 378.

In the Mollusca collection of Naturalis Biodiversity Center, Leiden, there is a sample of six bivalves and a single shell originating from Cantraine, with labels, identifying both *Modiola discors* and *Modiola discrepans* from 'Trieste'. We consider these specimens to be syntypes, assuming that the label has been written by somebody who regarded *Modiola discrepans* as a senior synonym of *Modiolus subpictus* and used the former name for the species. This view is

supported by the fact that Herklots (1859: 163), the former curator of Mollusca at Leiden, accepted this synonymy.

RESULTS AND DISCUSSION

According to a distribution map that was published by Daan et al. (2013: 57, 378), living individuals of *Modiolarca subpicta* are known only (from 1985 onwards) from one locality in the Dutch part of the North Sea, that is, the Cleaver Bank, which is situated about 160 km NW of Den Helder (Daan et al., 2013). This area is exceptional in that the water is generally clear whereas the bottom is covered with stones and gravel, deposited there by the terminal moraine of a glacier during the Last Glacial Maximum (19,000-22,000 BP).

During a SCUBA expedition to the Dutch part of the Brown Ridge, further south in the central North Sea in June 2013, a large colony of the solitary ascidian Ascidiella aspersa was discovered on the wreck of the Anna Graebe, which wrecked on 12 January 1978, on route from Hamburg to London and now situated at 52°39.6'N 03°31.6'E, at a depth of 28 metres (Allen, 2011; Fig. 1). Thousands of individuals of A. aspersa were discovered inside the wreck. They were all hanging from the ceiling, at a place that appeared sheltered from currents and more or less free from sedimentation. The discovery of such quantities of this ascidian in the complete darkness inside a shipwreck at 28 metres, is unusual as hitherto this species has not been found by the research team on any other wreck in the central North Sea. Ascidiella aspersa is typically known to occur in high numbers in relatively shallow waters, because the floating eggs of this ascidian tend to drift towards the sea surface (Epel et al., 1999).

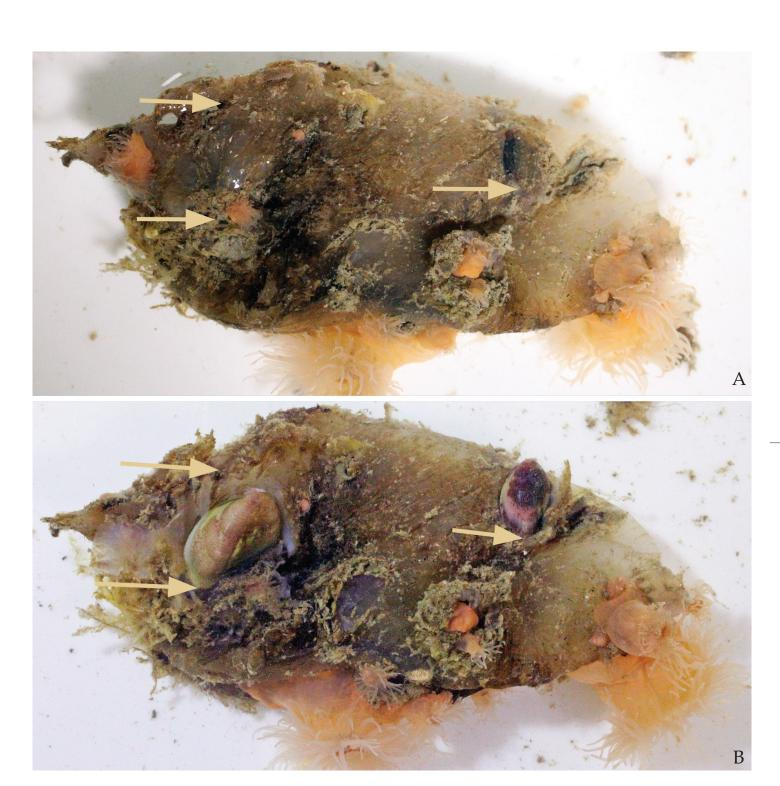
It remains unclear when and how the first *Ascidiella aspersa* individuals settled either in or close to the *Anna Graebe* wreck. After release, the eggs of *A. aspersa* probably floated to the ceiling of the wreck where the offspring set-

(next page)

Fig. 2. *Ascidiella aspersa* in situ. **A**, heavily fouled individual, with *Modiolarca subpicta* hidden inside the test (not visible); **B**, aggregation of individuals. Photos Adriaan Gittenberger.



Basteria 77(4-6)



A. GITTENBERGER ET AL. – Shipwrecks, ascidians and *Modiolarca subpicta*

tled and eventually formed the observed dense sea-squirt colony. These ascidians in turn formed the habitat for *M. subpicta*. On close inspection, numerous specimens of this small mytilid bivalve were detected in the tests of the sea-squirts. They were all, more or less, encased within the tunicate's tissues (Figs 3-4). For some of these bivalves, for example the large specimen in Figures 4-5, the *A. aspersa* individual in which it was found, was most likely not its first host. This is because *A. aspersa* lives no longer than 18 months (Millar, 1952) and second year *M. subpicta* specimens are about 6 mm in shell length. Individuals larger than 9 mm are, thus, either forced to become free-living or should settle onto a new host of a later generation of *A. aspersa* (Bodger & Allen, 2008).

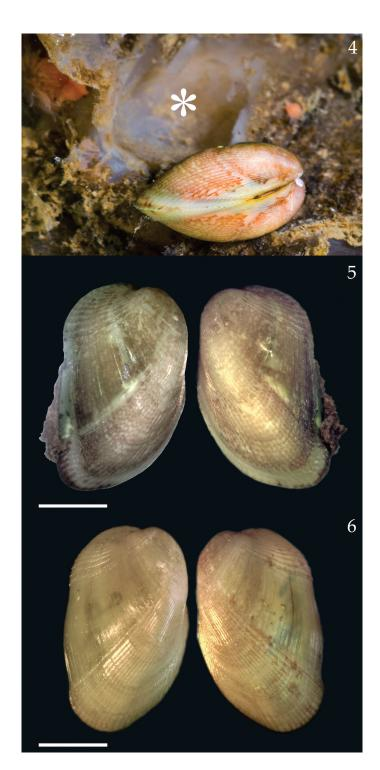
This record, once again, shows that shipwrecks may act as important distributional stepping stones in the North Sea. This includes species that need hard substrata like the seasquirt *Ascidiella aspersa* but also the associates of such species, like the bivalve *Modiolarca. subpicta*. The expeditions to the central North Sea in 2011, 2012 and 2013 concentrating on the marine life of shipwrecks, revealed that numerous

Figs 4-6. Modiolarca subpicta. 4, Living Modiolarca subpicta specimen (length 15 mm) extracted from a cavity (*) in the tunic of Ascidiella aspersa (also illustrated in Figure 3). Photo Udo van Dongen.

5, Modiolarca subpicta (specimen in Figure 4), scale bar 5mm. Photo Adriaan Gittenberger. 6, Modiolarca subpicta, syntype (length 15 mm); 'Trieste'; F.-J. Cantraine colln, Naturalis Biodiversity Center, RMNH. MOL. 330680, scale bar 5mm. Photo Adriaan Gittenberger.

(previous page)

Fig. 3. A living *Ascidiella aspersa* with retracted siphons (individual in Figure 2A), containing three virtually invisible *Modiolarca subpicta* (**A**, arrows point at the minute openings in the tunic through which the bivalves feed), two of which are revealed (**B**). Photos Adriaan Gittenberger.



species that remain undetected in the more typical soft sea bed, focused on monitoring programmes (Gittenberger & van Loon, 2013), use these hard substrata as their preferred habitat, a spawning site and/or as stepping stones (Lengkeek et al., 2013; Schrieken et al., 2013). This accounts for many taxa (Gittenberger et al., 2013; Lengkeek et al., 2013), varying from cnidarians like the jewel anemone Corynactis viridis Allman, 1846, to fishes like the goldsinny wrasse Ctenolabrus rupestris (Linnaeus, 1758) and the leopard-spotted goby Thorogobius ephippiatus (Lowe, 1839). As with the herein described bivalve *M. subpicta* other molluscan species include the nudibranchs Polycera faeroensis Lemche, 1929, and Doto dunnei Lemche, 1976, the soft coral-eating gastropod Simnia patula (Pennant, 1777), and the squid Alloteuthis subulata (Lamarck, 1798) that attaches its egg-capsules to such wrecks (Gittenberger et al., 2011; Schrieken et al., 2011, 2013).

Acknowledgements

We thank Ben Stiefelhagen, who initiated the Brown Ridge Expedition, the crew of the vessel cdt *Fourcault* and all the SCUBA-divers who participated in the expedition. Without their professional support at all levels, expeditions to the central North Sea would be impossible. As the primary organising party we thank 'Duik de Noordzee Schoon'. We are also grateful to the Nationale Postcode Loterij and the organisations behind the 'Bescherm een Wrak' initiative for their financial support. We thank Cor Kuyvenhoven and Udo van Dongen for their photographs, Dr. Gretchen Lambert for pointing out that *Ascidiella aspersa* has floating eggs, and Dr. Brian Morton for constructive remarks and improving the English.

References

- BODGER, P.M. & ALLEN, J.A., 2008. The ecology and life cycle of a population of *Modiolarca tumida* (Hanley, 1843) (Bivalvia: Mytilidae) of the coast off north-eastern England. Journal of Molluscan Studies 74 (1): 97-101.
- Bruyne, R.H. de, 2004. Veldgids schelpen. Veldgids 14: 1-224. Utrecht. Bruyne, R.H. de & Boer, Th.W. de, 2008. Schelpen van de Waddeneilan-

- den: 1-359.'s Gravenland.
- Cantraine, F., 1835a. Diagnoses ou descriptions succinctes de quelques espèces nouvelles de mollusques, qui feront partie de l'ouvrage: Malacologie méditerranéenne et littorale, ...: 1-31.
- Cantraine, [F.], 1835b. Mollusques. M. Cantraine fait parvenir à l'
 Académie la notice suivante, contenant les diagnoses ou descriptions succinctes de quelques espèces nouvelles de mollusques. –
 Bulletin de l'Académie Royale des Sciences et Belles-Lettres de
 Bruxelles 2 (11): 380-401.
- DAAN, R., BRUYNE, R. DE, WIJNHOVEN, S., KUIJPER, W., FAASSE, M., MOORSEL, G. VAN, GMELIG MEYLING, A. & LEEUWEN, S. VAN, 2013. Tweekleppigen Bivalvia. In: R. DE BRUYNE, S. VAN LEEUWEN, A. GMELIG MEYLING& R. DAAN, EDS, 2013. Schelpdieren van het Nederlandse Noordzeegebied. Ecologische atlas van de mariene weekdieren (Mollusca): 47-174. Utrecht, Lisse.
- Entrop, B., 1959. Schelpen vinden en herkennen: 1-324. Zutphen.
- EPEL, D., HEMELA, K., SHICK, J.M. & PATTON, C., 1999. Development in the floating world: defenses of eggs and embryos against damage from UV radiation. American Zoologist 39: 271-278.
- GITTENBERGER, A., SCHRIEKEN, N. & LENGKEEK, W., 2011. *Polycera faeroensis* Lemche, 1929, and *Doto dunnei* Lemche, 1976, new for the Dutch fauna and the central North Sea. Basteria 75 (4-6): 111-116.
- GITTENBERGER, A., SCHRIEKEN, N., COOLEN, J. & VLIERHUIS, W., 2013. The Juwel anemone *Corynactis viridis*, a new order for The Netherlands (Cnidaria: Corallimorpharia). – Nederlandse Faunistische Mededelingen: 41: 35-41.
- Gittenberger, A. & van Loon, W., 2013. Sensitivities of marine macrozoobenthos to environmental pressures in The Netherlands. – Nederlandse Faunistische Mededelingen: 41: 79-112.
- Herklots, J.A., 1859. In: J.A. Herklots, Natuurlijke historie van Nederland. De dieren van Nederland. Weekdieren: 1-215. Haarlem.
- Huber, M., 2010. Compendium of bivalves. A full-color guide to 3,300 of the world's marine bivalves. A status on Bivalvia after 250 years of research: 1-901. Hackenheim.
- LAMARCK, J.B.P.A DE MONET DE, 1819. Histoire naturelle des animaux sans vertèbres, presentant ... 6 (1): i-vi, 1-343. Paris.
- Lengkeek, W., Coolen, J., Gittenberger, A. & Schrieken, N., 2013.

 Ecological relevance of shipwrecks in the North Sea. Nederlandse Faunistische Mededelingen: 41: 49-57.
- MILLAR, R.H., 1952. The annual growth and reproductive cycle of four ascidians. – Journal of the Marine Biological Association of the United Kingdom 31: 41-61.

A. GITTENBERGER ET AL. - Shipwrecks, ascidians and Modiolarca subpicta

- MORTON, B. & DINESEN, G.E., 2011. The biology and functional morphology of *Modiolarca subpicta* (Bivalvia: Mytilidae: Musculinae), epizoically symbiotic with *Ascidiella aspersa* (Urochordata: Ascidiacea), from the Kattegat, northern Jutland, Denmark. Journal of the Marine Biological Association of the United Kingdom 91 (8): 1637-1649.
- ROBERTS, D. & BREEN, J.P., 1985. The biology and functional anatomy of *Modiolarca tumida* (*Musculus marmoratus*) Bivalvia: Mytilidae. Journal of Zoology, London (A) 205: 435-443.
- Schrieken, N., Gittenberger, A. & Lengkeek, W., 2011. First record of *Xandarovula patula* (Pennant, 1777) in the Dutch North Sea (Gastropoda, Ovulidae). Basteria 75(4-6): 107-110.
- Schrieken, N., Gittenberger, A., Coolen, J. & Lengkeek, W., 2013. Marine fauna of hard substrata of the Cleaver Bank and Dogger Bank. Nederlandse Faunistische Mededelingen: 41: 69-78.
- Tebble, N., 1966. British bivalve seashells. A handbook for identification: 1-212. London.